# **INSTINCT®**

Steeton\_INST05069\_INST05070\_TDS\_V1

# Technical Data Sheet | Cabinets + Mirrors

www.instinctproducts.co.uk

## Steeton LED Illuminated Mirror

INST05069, INST05070




Specification		
	INST05069 (Circular – ø600mm)	INST05070 (Circular – ø800mm)
Finish	Black	Black
Dimensions	600(diameter) x 22(d) mm	800(diameter) x 22(d) mm
Weight	6kg	7.3kg
Lighting Type	LED	LED
Colour Changing Technology (CCT)	Yes	Yes
Switch Location	Front	Front
Surface/Recess Fitting	Surface	Surface
Carcass/Frame Construction Material	Aluminium	Aluminium
Glass Thickness	5mm	5mm

Design	Black framed, slim frame design
Lighting	LED colour changing & dimming
Controls	Infrared sensor switch

#### **FAQs**

Please see following pages



#### **Key Features + Benefits**















Years Years Guarantee
Guarantee Electrical Components

LED Lighting

CCT Control Lighting

Infrared

Heated

**Certifications + Accreditations** 

SLIM

Slim Depth

# **INSTINCT®**

Steeton\_INST05069\_INST05070\_TDS\_V1

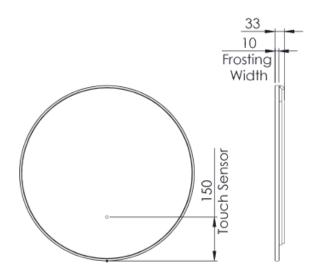
# Technical Data Sheet | Cabinets + Mirrors

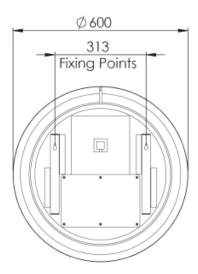
www.instinctproducts.co.uk

## **Steeton LED Illuminated Mirror**

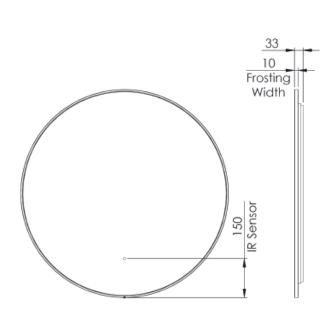
INST05069, INST05070

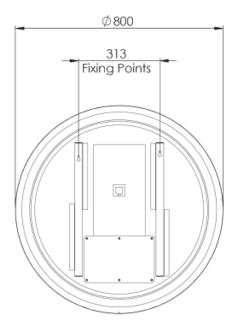
Circular - ø600mm (INST05069)





Circular - ø800mm (INST05070)





#### Roper Rhode





Steeton\_INST05069\_INST05070\_TDS\_V1

# Technical Data Sheet | Cabinets + Mirrors

www.instinctproducts.co.uk

### Steeton LED Illuminated Mirror

INST05069, INST05070

### **FAQs**

	INST05069 (Circular – ø600mm)	INST05070 (Circular – ø800mm)
Can the mirror be hung landscape?	No	No
What is the thickness of the mirror glass?	5mm	5mm
Is the cabinet IP44 rated?	Yes – Suitable for use in bathroom zone 2	
What size fuse should I use?	Seek the advice of an electrician	
What is the total power consumption?	39.53W	52.84W
Does the cabinet have an energy rating?	F	F
What is the colour of the light and the Kelvin rating?	3000-6000K	3000-6000K
What is the Lumen of the LEDs?*	2360Lms	3156Lms
What is the wattage of the lights?	33.53W	44.84W
Where is the IR sensor/rocker switch located?	Front bottom middle	Front bottom middle
Can the LED lighting be replaced?	No**	No**
Can the Touch sensor be replaced?	Yes	Yes
What is the output of the demister pad?	6W	8W
What are the dimensions of the demister pad?	200(h) x 200(w) mm	200(h) x 350(w) mm
How do I turn on the demister pad?	The demister pad will turn on when the LEDs are turned on	
Are illuminated cabinets supplied with mains cable?	All illuminated mirrors are supplied with a removeable 500mm mains cable	

<sup>\*</sup>The Lumen represents the output of the LED. This may vary depending on the diffuser material i.e., glass or acrylic.

\*\*The LEDs are not replaceable to maintain the integrity of the product's resistance to moisture ingress.