# **INSTINCT<sup>®</sup>**

Issue No. v1 10 2024

Skean\_INSKN001AR\_INSKN002\_INSNU004WRAP\_TDS\_V1

## Technical Data Sheet | Sanitaryware

### www.instinctproducts.co.uk

## Skean Comfort Height Rimless Closed Back Close Coupled WC Suite INSKN001AR, INSKN002, INSNU004WRAP



<b>Cistern Specification</b> Close Coupled Dual Flus (INSKN002)	h Cistern
Finish	White
Dimensions	405(h) x 360(w) x 135(d) mm
Weight	15kg
Cistern Fitting Manufacturer	R&T
Lever	Push Button
Lever Position	Cistern Lid
Inlet Position (When looking at WC)	Right Hand

#### Seat Specification

Duraplast Sott Close, Sli Seat + Cover (INSNU004WRAP)	m, Wrap-Over, Quick Release,
Finish	White
Dimensions	30(h) x 358(w) x 450(d) mm
Weight	2.84kg
Seat Hinge Material	Metal / Plastic
Antibacterial Protection	Yes
Seat Type	Slim Wrap Over
UV Protection	Yes
Max Load Test	150kg
Seat Material	Duraplus

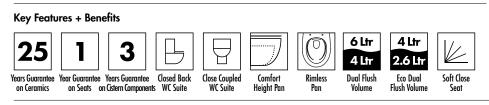
#### **Pan Specification**

Comfort Height Rimle (INSKN001AR)	ss Closed Back Close Coupled Pan
Finish	White
Dimensions	450(h) x 360(w) x 665(d) mm

Weight	36kg
Fixing Supplied	Yes
Fixing Exposed or Concealed	Concealed

#### FAQs

Please see next page



**Certifications + Approvals** 

#### **Imex Ceramics**

15 Millbrook Industrial Estate, Sybron Way, Crowborough TN6 3DU. Technical Support – Tel: 01530 835598 Email: sales@imexceramic.co.uk

All information on the data sheet is correct at the time of publication. All measurements are approximate and subject to standard tolerances.

# **INSTINCT®**

### Issue No. v1 10 2024

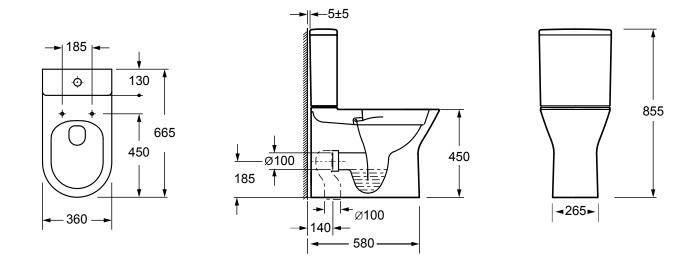
Skean\_INSKN001AR\_INSKN002\_INSNU004WRAP\_TDS\_V1

Technical Data Sheet | Sanitaryware

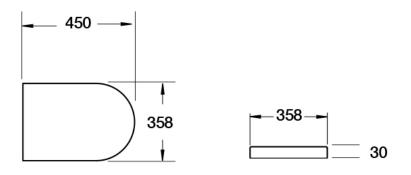
www.instinctproducts.co.uk

## Skean Comfort Height Rimless Closed Back Close Coupled WC Suite INSKN001AR, INSKN002, INSNU004WRAP

Pan (INSKN001AR) + Cistern (INSKN002)



Seat (INSNU004WRAP)



**Imex Ceramics** 

15 Millbrook Industrial Estate, Sybron Way, Crowborough TN6 3DU. Technical Support – Tel: 01530 835598 Email: sales@imexceramic.co.uk

All information on the data sheet is correct at the time of publication. All measurements are approximate and subject to standard tolerances.

## **INSTINCT®**

### Issue No. v1 10 2024

Skean\_INSKN001AR\_INSKN002\_INSNU004WRAP\_TDS\_V1

Technical Data Sheet | Sanitaryware

www.instinctproducts.co.uk

Skean Comfort Height Rimless Closed Back Close Coupled WC Suite INSKN001AR, INSKN002, INSNU004WRAP

## FAQs

**Q** – What is the flush volume? A – 6/4L. Eco flush 4/2.6L.

**Q** – Is this pan rimless or box rim? A – Rimless.

**Q** – What finish is the ceramic glaze? A – White.

Q – What finish is the flush button supplied with the cistern?

A – Chrome.

**Q – Can the flush button be upgraded to a different finish?** A – Yes using INSFBMB (black).

**Q – Does it have an airgap?** A – Yes.

Q – What's the maximum test load of the seat?

A – 150kg.

Imex Ceramics 15 Millbrook Industrial Estate, Sybron Way, Crowborough TN6 3DU. Technical Support – Tel: 01530 835598 Email: sales@imexceramic.co.uk

All information on the data sheet is correct at the time of publication. All measurements are approximate and subject to standard tolerances.