

Shauna\_SHAUNA1500500WS\_TDS\_V1

### **Technical Data Sheet** | Designer Towel Rails

www.instinctproducts.co.uk

## Shauna 1500 x 500mm Towel Rail (Heating Only) SHAUNA1500500WS



Specification	
Finish	White Sparkle
Dimensions	1500(h) x 500(w) x 105-120(d) mm
Weight	10kg
BTU Output/Hr	2627
Watts @ ∆ T50°C	770
Bars	3-4-5-7
Pipe Centres	50mm
Electric Element Wattage	-
Face to Face Connections	-
Radiator Columns	_
Material	Mild Steel

All heat outputs are shown at  $50^{\circ}\text{C}$   $\Delta t$  in compliance with BSEN442. Watts and Btu's apply to Heating and Dual Fuel only.

Key Features + Benefits





Years Guarantee Mild

Certifications + Approvals

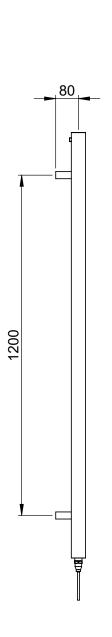


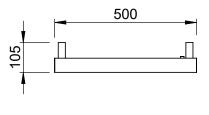
Shauna\_SHAUNA1500500WS\_TDS\_V1

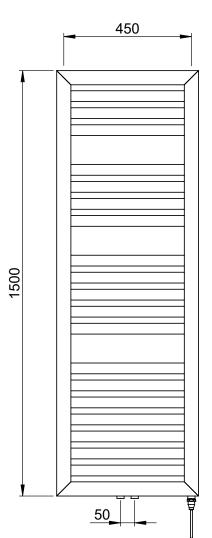
#### www.instinctproducts.co.uk

### Technical Data Sheet | Designer Towel Rails

# Shauna 1500 x 500mm Towel Rail (Heating Only) SHAUNA1500500WS







 $<sup>^\</sup>star\text{Dual}$  energy models require a conversion-tee, consult relevant drawing for details.