



Shauna_SHAUNA1500500MB_TDS_V1

Technical Data Sheet | Designer Towel Rails

www.instinctproducts.co.uk

Shauna 1500 x 500mm Towel Rail (Heating Only) SHAUNA1500500MB



Specification	
Finish	Matt Black
Dimensions	1500(h) × 500(w) × 105-120(d) mm
Weight	10kg
BTU Output/Hr	2627
Watts @ Δ T50°C	770
Bars	3-4-5-7
Pipe Centres	50mm
Electric Element Wattage	-
Face to Face Connections	-
Radiator Columns	_
Material	Mild Steel

All heat outputs are shown at 50°C Δt in compliance with BSEN442. Watts and Btu's apply to Heating and Dual Fuel only.

Key Features + Benefits





Years Guarantee Mild

Certifications + Approvals

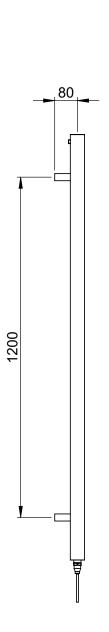


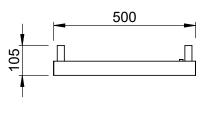
Shauna_SHAUNA1500500MB_TDS_V1

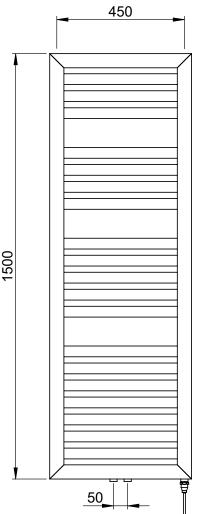
www.instinctproducts.co.uk

Technical Data Sheet | Designer Towel Rails

Shauna 1500 x 500mm Towel Rail (Heating Only) SHAUNA1500500MB







 $^{^\}star\text{Dual}$ energy models require a conversion-tee, consult relevant drawing for details.