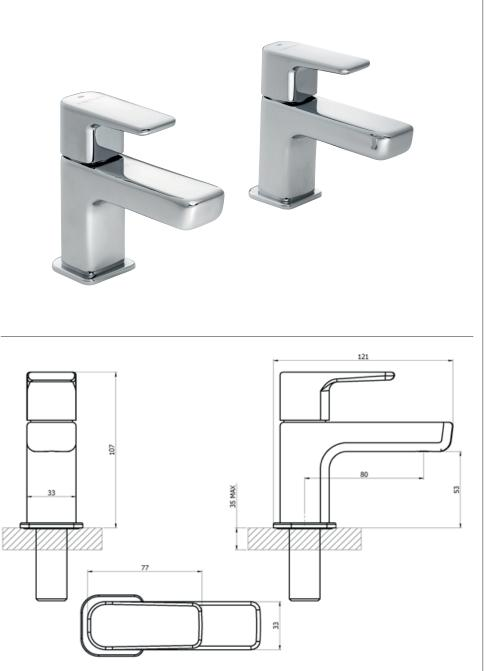


Technical Data Sheet | Bathroom Tap

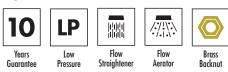
Loch_4E1290_TDS_V1

www.instinctproducts.co.uk

Loch Basin Taps (Pair) 4E1290




Key Features + Benefits





StH Westco

Unit C6, William Way, Moss Industrial Estate, St Helens Road, Leigh, Lancashire, WN7 3PT. Technical Support – Tel: 01942 265311 Email: support@francistaps.co.uk All information on the data sheet is correct at the time of publication. All measurements are approximate and subject to standard tolerances.



Flow Rates

Pressure	0.2	0.5	1	3
Flow Aerator	-	-	-	_
Flow Straightener	13.8	22.5	32.6	57.2

All Pressures in Bar. All flow in L/Min. Dimensions supplied are nominal and subject to tolerance. Inclusion or restrictors (sold separately unless stated) will affect flow rate result. Performance details are based on trials under test conditions and for guidance only. The Company reserves the right to change product specification without prior notice.