Keros\_INST049086\_INST049087\_TDS\_V1

# Technical Data Sheet | Modular Furniture

www.instinctproducts.co.uk

## Keros 1000mm Isocast Basin

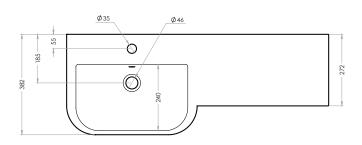
INST049086 (Left Handed), INST049087 (Right Handed)

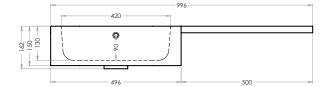


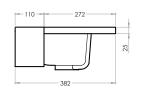
Specification	
Finish	White
Dimensions	150(h) x 996(w) x 382(d) mm
Weight	19.5kg
Basin Material	Isocast
Overflow	Yes
Chainstay Hole	No
Reversible	_
Taphole Positioning	Centre left hand bowl (INST049086) Centre right hand bowl (INST049087)
Тар	Not included
Waste	Not included

### **FAQs**

Please see next page







## **Key Features + Benefits**



Certifications + Approvals

#### Roper Rhodes

Brassmill Lane Trading Estate, Bath, BA1 3JF. Technical Support – Tel: 01225 303 900 Email: sales@roperrhodes.co.uk





Keros\_INST049086\_INST049087\_TDS\_V1

## www.instinctproducts.co.uk

# Technical Data Sheet | Modular Furniture

## Keros 1000mm Isocast Basin

INST049086 (Left Handed), INST049087 (Right Handed)

## **FAQs**

Q – What is the maximum water depth of the basin?

A - 90mm up to the overflow.

Q – What is the width and length of the Basin Belly?

A – The Basin Belly is 496mm wide and is 110mm prospects from the worktop.

Q – What is the width of the Tapledge?

A – The Tapledge is 120mm wide.

Q – What is the distance from the Taphole centre to Basin Waste?

Δ \_ 130mm