



Instinct_Pro_INSTBTWPAN_INSTWHSTSEAT_TDS_V1

Technical Data Sheet | Sanitaryware

www.instinctproducts.co.uk

Instinct Pro Standard Height Back To Wall Pan INSTBTWPAN, INSTWHSTSEAT



Seat Specification Standard, Seat + Cover (INSTWHSTSEAT)	
Finish	White
Dimensions	$50(h) \times 365(w) \times 439(d) mm$
Weight	1.1kg
Seat Hinge Material	Stainless Steel
Antibacterial Protection	Yes
Seat Type	Standard
UV Protection	No
Max Load Test	-
Seat Material	Polypropylene

Pan Specification

Standard Height Back To Wall Pan (INSTBTWPAN)

Finish	White
Dimensions	400(h) x 370(w) x 528(d) mm
Weight	19.33kg
Fixing Supplied	Yes
Fixing Exposed or Concealed	Exposed

Key Features + Benefits











Soft Close

Certifications + Approvals



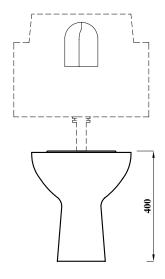
Instinct_Pro_INSTBTWPAN_INSTWHSTSEAT_TDS_V1

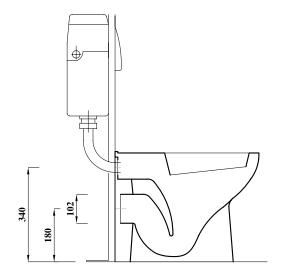
Technical Data Sheet | Sanitaryware

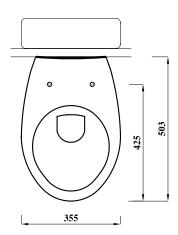
www.instinctproducts.co.uk

Instinct Pro Standard Height Back To Wall Pan INSTBTWPAN, INSTWHSTSEAT

Pan (INSTBTWPAN)







Seat (INSTWHSTSEAT)

