Instinct_Pro_INSPROLLCHPK1_TDS_V2

Technical Data Sheet | Sanitaryware

www.instinctproducts.co.uk

Instinct Pro Low Level Comfort Height Open Back WC Suite Pan Pack INSPROLLCHPK1



Pan Pack Specification

Instinct Pro Low Level Comfort Height Open Back WC Suite Pan Pack

Finish	White
Overall Dimensions	1033(h) x 460(w) x 790(d) mm
Overall Weight	36.262kg

Cistern Specification

Low Level 6/4Ltr Lever Action Cistern Finish White Dimensions $361(h) \times 460(w) \times 201(d) mm$ Weight 14.91kg Cistern Fitting Manufacturer Lever Lever Lever Position Right Hand Inlet Position Right Hand Bottom (When looking at WC)

Seat Specification

Standard, Seat + Cover

Finish	White
Dimensions	45(h) x 365(w) x 450(d) mm
Weight	1.1kg
Seat Hinge Material	Stainless Steel
Antibacterial Protection	Yes
Seat Type	Standard
UV Protection	No
Max Load Test	-
Seat Material	Polypropylene

Pan Specification

Low Level Comfort Height Close Coupled Open Back

Finish	White
Dimensions	458(h) x 360(w) x 464(d) mm
Weight	18.37kg
Fixing Supplied	-
Fixing Exposed or Concealed	Exposed

Key Features + Benefits























Certifications + Approvals

Lifetime Guarantee Years Guarantee on Ceramics on Seats on Cistern Components

Low Level WC Suite

Comfort

Right Hand

Dual Flush



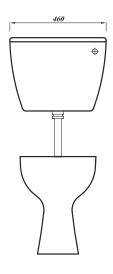
 $Instinct_Pro_INSPROLLCHPK1_TDS_V2$

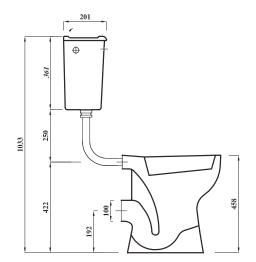
www.instinctproducts.co.uk

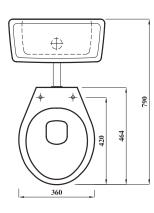
Technical Data Sheet | Sanitaryware

Instinct Pro Low Level Comfort Height Open Back WC Suite Pan Pack INSPROLLCHPK1

Pan Pack (INSPROLLCHPK1)







Seat (INSTWHSTSEAT)

