



 $Instinct\_Pro\_INSPROBTWP\_INSTWHSTSEAT\_TDS\_V1$ 

## **Technical Data Sheet** | Sanitaryware

www.instinctproducts.co.uk

### Instinct Pro Comfort Height Back To Wall Pan

INSPROBTWP, INSTWHSTSEAT



Seat Specification Standard, Seat + Cover (INSTWHSTSEAT)	
Finish	White
Dimensions	50(h) x 365(w) x 439(d) mm
Weight	1.1kg
Seat Hinge Material	Stainless Steel
Antibacterial Protection	Yes
Seat Type	Standard
UV Protection	No
Max Load Test	-
Seat Material	Polypropylene

#### **Pan Specification**

Comfort Height Back To Wall Pan (INSPROBTWP)

Finish	White
Dimensions	458(h) x 360(w) x 560(d) mm
Weight	23.8kg
Fixing Supplied	-
Fixing Exposed or Concealed	Exposed

**Key Features + Benefits** 











Comfort Height Pan

Certifications + Approvals



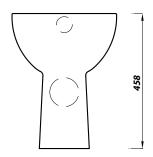
Instinct\_Pro\_INSPROBTWP\_INSTWHSTSEAT\_TDS\_V1

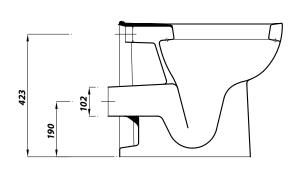
## Technical Data Sheet | Sanitaryware

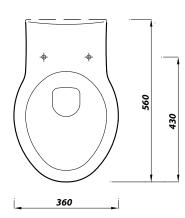
www.instinctproducts.co.uk

# Instinct Pro Comfort Height Back To Wall Pan INSPROBTWP, INSTWHSTSEAT

Pan (INSPROBTWP)







Seat (INSTWHSTSEAT)

