INSTINCT®


Issue No. v1 08 2024

lcaria_Fluted_INSTFL041526_TDS_V1

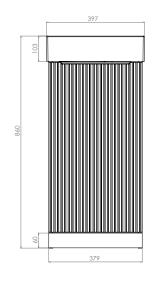
www.instinctproducts.co.uk

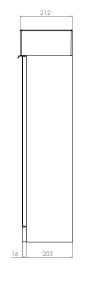
Technical Data Sheet | Modular Furniture

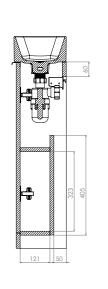
Icaria Fluted 400mm Fluted Floor Standing Single Door Cloakroom Basin Unit INSTFL041526



| Finish | Matt Powder Blue |
|-------------------------------------|---|
| Dimensions | 860(h) x 397(w) x 212(d) m |
| Weight | 8.4kg |
| Carcass Thickness | 16mm |
| Carcass Material | MDF |
| Carcass Finish | Painted |
| Internal Cabinet Colour | Grey |
| Plumbing Void | 50mm |
| Cabinet Fixing Type | - |
| Door / Drawer Finish | Painted |
| Door / Frontal Material | MDF |
| Number of Doors | One |
| Number of Drawers | None |
| Number of Internal Shelves | One (Fixed) |
| Door Handing | Reversible |
| Hinge / Runner Type | Soft close |
| Handle / Knob | One chrome plated handles (supplied) |
| Handle Centres | 192mm |
| Pre-Drilled / Marked for handles | Pilot holes |







Key Features + Benefits



Certifications + Approvals

Roper Rhodes

Brassmill Lane Trading Estate, Bath, BA1 3JF. Technical Support – Tel: 01225 303 900 Email: sales@roperrhodes.co.uk

All information on the data sheet is correct at the time of publication. All measurements are approximate and subject to standard tolerances.

INSTINCT®

lcaria_Fluted_INSTFL041526_TDS_V1

www.instinctproducts.co.uk

Technical Data Sheet | Modular Furniture

Icaria Fluted 400mm Fluted Floor Standing Single Door Cloakroom Basin Unit INSTFL041526

FAQs

- Q How big is the plumbing void?
- A 50mm.
- Q Are the handles fitted? A – No, the handle needs fixing.
- Q How far apart are the hole centres for the handles? A - 192mm (comes with pilot holes).
- Q Are the hinges soft close? A – Yes, the hinges are soft close.
- **Q How deep is the unit with door open?** A Approx 580mm at 90°.

Q - Can the doors be adjusted? A - The door can be adjusted as detailed in the supplied instructions.

- Q Is the shelf removable?
- A No, the shelf can't be removed.
- Q What is the shelf capacity?

A – Shelf max depth: 121mm Q - How many shelves are there?

A - There is one shelf and a base within the unit.

Q - Is the shelf adjustable? A - No, the shelf is at a fixed position.

Roper Rhodes

Brassmill Lane Trading Estate, Bath, BA1 3JF. Technical Support – Tel: 01225 303 900 Email: sales@roperrhodes.co.uk

All information on the data sheet is correct at the time of publication. All measurements are approximate and subject to standard tolerances.