



Espada\_INST01041\_INST01011\_TDS\_V2

### www.instinctproducts.co.uk

# Technical Data Sheet | Sanitaryware

### Espada Comfort Height Rimless Back To Wall Pan INST01041, INST01011



#### Seat Specification

Quick Release, Soft Close, Slim, Seat & Cover (INST01011)

Finish	White
Dimensions	$27(h) \times 368(w) \times 450(d) mm$
Weight	3.1kg
Seat Hinge Material	Stainless Steel
Antibacterial Protection	No
Seat Type	Slim
UV Protection	_
Max Load Test	150kg
Seat Material	Thermoset

### **Pan Specification**

Comfort Height Rimless Back To Wall Pan (INST01041)

Finish	White	
Dimensions	460(h) x 365(w) x 570(d) mm	
Weight	33.7kg	
Fixing Supplied	Yes	
Fixing Exposed or Concealed	Exposed	

#### Spares

opulos		
Floor Fixing Kit	SP11078	

Please see next page

**Key Features + Benefits** 

10 Years Guarantee

on Ceramics

Years Guarantee



Hung Pan







Certifications + Approvals

Brassmill Lane Trading Estate, Bath, BA1 3JF. Technical Support – Tel: 01225 303 900 Email: sales@roperrhodes.co.uk



Espada\_INST01041\_INST01011\_TDS\_V2

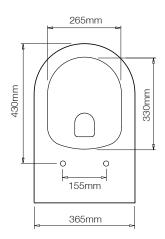
### www.instinctproducts.co.uk

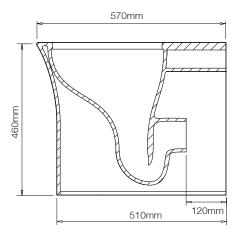
# Technical Data Sheet | Sanitaryware

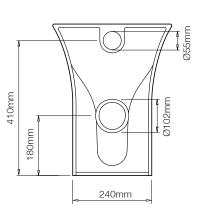
### Espada Comfort Height Rimless Back To Wall Pan

INST01041, INST01011

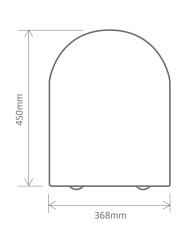
Pan (INST01041)

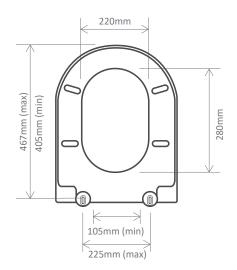






### Seat (INST01011)





### **Extra Dimensions**

Seat/Lid Front to Back – 450mm Seat/Lid Left to Right – 368mm Ring Hole Front to Back – 280mm Ring Hole Left to Right – 220mm Seat Overall Thickness – N/A Width of Back of Seat – N/A Min/Max Adjustment for Fixings – 105/225, 405/467mm

#### Roper Rhode

Brassmill Lane Trading Estate, Bath, BA1 3JF. Technical Support – Tel: 01225 303 900 Email: sales@roperrhodes.co.uk





Espada\_INST01041\_INST01011\_TDS\_V2

# **Technical Data Sheet** | Sanitaryware

www.instinctproducts.co.uk

### Espada Comfort Height Rimless Back To Wall Pan

INST01041, INST01011

### **FAQs**

**Q – Are there any other compatible seats?** A – Yes, INST01023 Wrap-Over seat.

Q - What's the maximum test load of the seat?

A - 150kg.

**Q – What are the fixings made from?** A – Chrome Plated Stainless Steel.