INSTINCT®




Cullin_INSCU1000M_TDS_V1

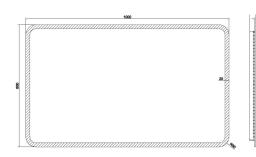
Technical Data Sheet | Cabinets + Mirrors

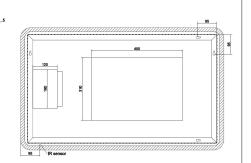
www.instinctproducts.co.uk

Cullin 600 x 1000mm LED Illuminated Mirror INSCU1000M



000(w) × 30(d) mm
sensor, RT lower ortrait, LT lower dscape
rear frame
·





Key Features + Benefits

Years Years Guarantee Guarantee Electrical Components

IP44 IP44 Rated

ÎR Infrared Controls

LED

LED Lighting

SLIM

Hented

Certifications + Approvals

Aqualla Brassware
Unit 3 & 4 16 Crawfordsburn Road Newtownards County Down BT23 4EA. Technical Support – Tel: +44 (0) 28 9182 8000 Email: support@aquallabrassware.com