



Broxa_BRO850BR_TDS_V1

Technical Data Sheet | Designer Towel Rails

www.instinctproducts.co.uk

Broxa 800 x 500mm Towel Rail (Heating Only) BRO850BR



Specification	
Finish	Brushed Brass
Dimensions	800(h) x 500(w) x 102(d) mm
Weight	6.3kg
BTU Output/Hr	994
Watts @ ∆ T50°C	291
Bars	2-3-3
Pipe Centres	450mm
Electric Element Wattage	-
Face to Face Connections	-
Air Vent Position	_
Material	Mild Steel

All heat outputs are shown at 50°C Δt in compliance with BSEN442. Watts and Btu's apply to Heating and Dual Fuel only.

Key Features + Benefits





Certifications + Approvals

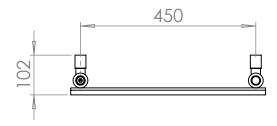


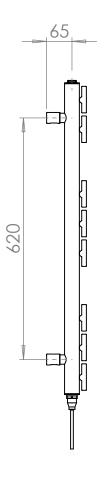
Broxa_BR0850BR_TDS_V1

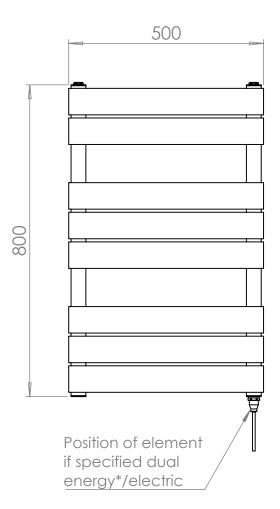
Technical Data Sheet | Designer Towel Rails

www.instinctproducts.co.uk

Broxa 800 x 500mm Towel Rail (Heating Only) BRO850BR







 $^{^\}star\text{Dual}$ energy models require a conversion-tee, consult relevant drawing for details.