$And ros_INSTA050GM_INSTA060GM_INSTA080GM_TDS_V1$

Technical Data Sheet | Cabinets + Mirrors

www.instinctproducts.co.uk

Andros Cabinet (Gunmetal Trim – Mirror Sides) INSTA050GM, INSTA060GM, INSTA080GM









	INSTA050GM (Single Door)	INSTA060GM (Double Door)	INSTA080GM (Double Door)
Finish	Gunmetal Trim – Mirror Sides	Gunmetal Trim – Mirror Sides	Gunmetal Trim – Mirror Sides
Dimensions	700(h) x 500(w) x 113(d) mm	700(h) x 600(w) x 113(d) mm	700(h) x 800(w) x 113(d) mm
Weight	13.12kg	16.75kg	21.41kg
Lighting Type	LED	LED	LED
Colour Changing Technology (CCT)	Yes	Yes	Yes
Switch Location	Bottom	Bottom	Bottom
Surface/Recess Fitting	Surface/Recess	Surface/Recess	Surface/Recess
Carcass/Frame Construction Material	MFC	MFC	MFC
Carcass/Frame Finish	Aluminium	Aluminium	Aluminium
Number of Internal	Four	Four	Four

6mm

Adjustable

Adjustable

6mm

Shelves Shelves

(Fixed/Adjustable)

Door Hinge Handing Glass Thickness

Adjustable

Left hand

6mm

Specification

Doors	Double sided mirror doors with heated demister pad		
Lighting	LED perimeter lighting with CCT (Colour Changing Technology) control		
Charging	Centre column electronic box allowing for charging points for both shaver sockets and USB charging devices		
Controls	Innovative touch bar at the base of the cabinet, that with a double tap activates the CCT to change from warm to cool lighting		

FAQs

Please see following pages

Key Features + Benefits







Internal

Shelves









Years Years Guarantee USB Charging Guarantee Electrical Components Socket

Heated









Recessed or



IP44

Soft Close

CCT Control

Certifications + Accreditations

Touch Controls

Brassmill Lane Trading Estate, Bath, BA1 3JF. Technical Support – Tel: 01225 303 900 Email: sales@roperrhodes.co.uk



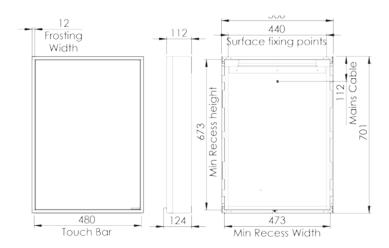
Andros_INSTA050GM_INSTA060GM_INSTA080GM_TDS_V1

Technical Data Sheet | Cabinets + Mirrors

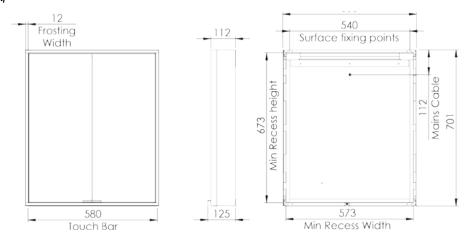
www.instinctproducts.co.uk

Andros Cabinet (Gunmetal Trim – Mirror Sides) INSTA050GM, INSTA060GM, INSTA080GM

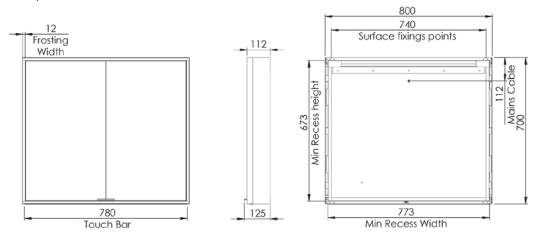
Single Door (INSTA050GM)



Double Door (INSTA060GM)



Double Door (INSTA080GM)



Roper Rhodes

Brassmill Lane Trading Estate, Bath, BA1 3JF. Technical Support – Tel: 01225 303 900 Email: sales@roperrhodes.co.uk





Andros_INSTA050GM_INSTA060GM_INSTA080GM_TDS_V1

Technical Data Sheet | Cabinets + Mirrors

www.instinctproducts.co.uk

Andros Cabinet (Gunmetal Trim – Mirror Sides) INSTA050GM, INSTA060GM, INSTA080GM

FAQs

	INSTA050GM (Single Door)	INSTA060GM (Double Door)	INSTA080GM (Double Door)		
Recess dimensions	$673(h) \times 473(w) \times 85(d)$ mm	673(h) x 573(w) x 85(d) mm	673(h) x 773(w) x 85(d) mm		
Internal Dimensions	640(h) x 190(w) x 90(d) mm	640(h) x 240(w) x 90(d) mm	640(h) x 340(w) x 90(d) mm		
Shelf dimensions	182(L) × 70(w) × 5(d) mm	232(L) × 70(w) × 5(d) mm	332(L) × 70(w) × 5(d) mm		
Max shelf spacing	75mm	75mm	75mm		
Distance between door hinges	510mm	510mm	510mm		
Individual door dimensions	666(h) x 466(w) x 6(d) mm	666(h) x 281.5(w) x 6(d) mm	666(h) x 381.5(w) x 6(d) mm		
Door opening angle	90°	90°	90°		
Depth with door fully open	578mm	393.5mm	493.5mm		
Hanging bracket centres	440mm	540mm	740mm		
What is the thickness of the mirror glass door?	6mm	6mm	6mm		
Where is the switch sensor located?	Underneath	Underneath	Underneath		
Is the cabinet IP44 rated?	Yes	Yes	Yes		
What size fuse should I use?	Seek advice from an electrician				
What is the total power consumption?	59.5W	86.5W	90.5W		
Does the mirror have an energy rating?	F	F	F		
What is the colour of the light and the Kelvin rating?	3000k – 4000k – 6000k	3000k – 4000k – 6000k	3000k – 4000k – 6000k		
What is the Lumen of the LEDs?*	1728Lms	1872Lms	2160Lms		
What is the wattage of the lights?	24W	26W	30W		
Where is the control located?	Touch bar – Underside of Cabinet				
Can the LED lighting be replaced?	No	No	No		
Can the controller be replaced?	Yes	Yes	Yes		
What is the output of the demister pad?	25W	50W	50W		
What are the dimensions of the demister pad?	200 x 300m	200 x 300m (x2)	200 x 300m (x2)		
How do I turn on the demister pad?	The demister pad will turn on when the LEDs are turned on				
Are illuminated cabinets/mirrors supplied with mains cable?	All illuminated cabinets are supplied with a removeable 500mm mains cable. There is ample storage for excess cable in the back of the unit				

 $^{{}^{\}star}$ The Lumen represents the output of the LED. This may vary depending on the diffuser material i.e., glass or acrylic.