Allerston_INSAL6FSUGW_INSAL6FSUMLG_INSAL6FSUMSG_TDS_V1

Gloss White


Specification Finish


Technical Data Sheet | Modular Furniture

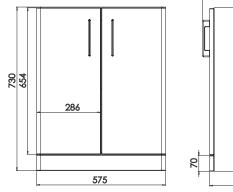
www.instinctproducts.co.uk

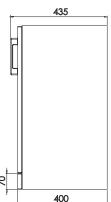
Allerston 600mm Floor Standing Two Door Basin Unit INSAL6FSUGW, INSAL6FSUMLG, INSAL6FSUMSG

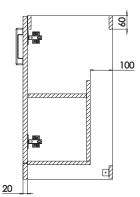












Certifications + Approvals

FAQs

Please see next page

Key Features + Benefits















Brassmill Lane Trading Estate, Bath, BA1 3JF. Technical Support – Tel: 01225 303 900 Email: sales@roperrhodes.co.uk





Allerston_INSAL6FSUGW_INSAL6FSUMLG_INSAL6FSUMSG_TDS_V1

Technical Data Sheet | Modular Furniture

www.instinctproducts.co.uk

Allerston 600mm Floor Standing Two Door Basin Unit INSAL6FSUGW, INSAL6FSUMLG, INSAL6FSUMSG

FAQs

Q – How big is the plumbing void at the back of the furniture?

Q - Are the handles fitted?

A - No, handles require fitting. Unit comes with pilot holes drilled on back face. Chrome 128mm centre handles included with fixing.

Q - Is the door reversible?

A – Yes, the door has equal spaced hinges for door reversibilty.

Q - How deep/wide is the unit with doors open? A - Approx depth with 90 degree hinge 645mm.

Q - What is the shelf capacity?

A – Shelf depth: 265mm

Q - How many shelves are there?

A - One internal shelf.

Q - What is the internal finish of the unit?

A - Dark grey internal finish on all finishes.